

CH7213C USB Type-C Logic Controller

FEATURES

- Compliant with Type-C Specification Revision 1.4
- Compliant with the Power Delivery Specification Revision 3.0
- Supports VESA DisplayPort Alt. Mode 1.0a
- Bi-directional conversion between the HPD signal and Power Delivery VDM
- Support DisplayPort AUX Channel DC voltage level detection
- Rp and Rd resistors integrated
- Built-in Ra termination resistor
- USB Type-C SBU and DisplayPort AUX Channel switch integrated
- Integrated USB Billboard Class, Version 1.21 for supporting USB Type-C Alt. Mode
- Support VCONN power. 5V to 3.3V and 3.3V to 1.2V Regulator integrated to save BOM cost
- Embedded MCU and EEPROM
- IIC slave interface
- Firmware update capability
- Crystal free
- RoHS compliant and Halogen free package
- Offered in 16-Pin QFN (4x4 mm)

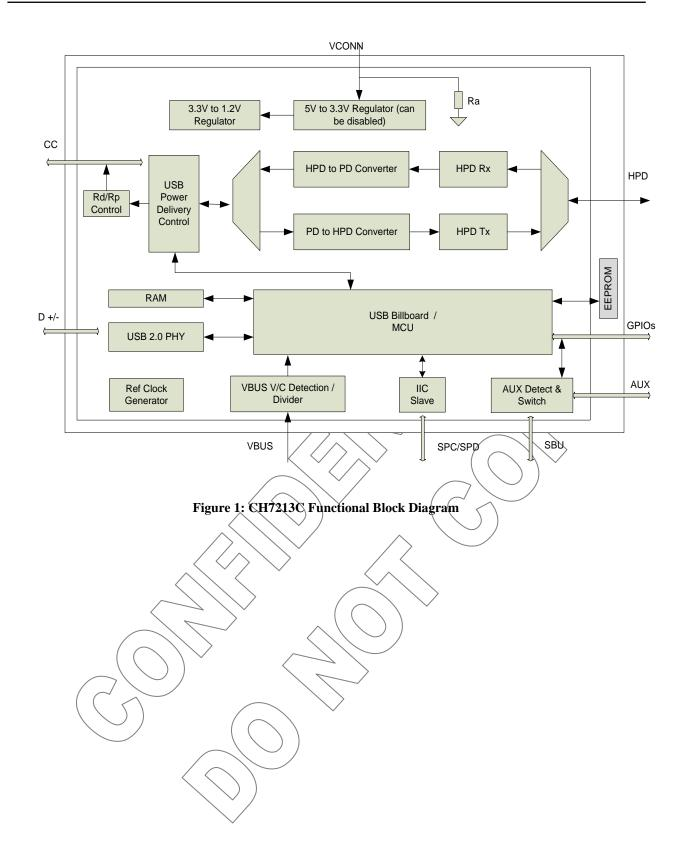
APPLICATION

- USB Type-C to DisplayPort adapter
- DisplayPort to USB Type-C adapter
- Type-C docking
- USB Type-C to Multi-video adapter

GENERAL DESCRIPTION

Chrontel's CH7213C is a low cost USB Type-C logic controller. The device is targeted for system designers implementing USB Type-C devices with DisplayPort capabilities and USB Power Delivery 3.0 support. CH7213C's robust Power Delivery 3.0 module using the BMC protocol can enable USB Type-C devices operating in various power management roles including Consumer and Provider. The DisplayPort Alt. mode is another alternative interface supported in the CH7213C. A builtin Billboard Class can be automatically exposed to the USB 2.0 D+/- bus if a Type-C PD Source (DFP) does not equip USB Type-C Alt. Mode features that support DisplayPort signal transmission. The system with CH7213C's DisplayPort Alt. mode enabled can be programmed to support Type-C to DisplayPort display or DisplayPort to a Type-C DP Alt. mode monitor. CH7213C's bi-directional signal converter for the DisplayPort HPD (hot plug detection) and VDM (Vendor Defined Message) is capable of translating the HPD to the appropriated VDM to Type-C DP device and vice versa. In addition to hardware support of PHY and Link layers, the CH7213C has an internal microprocessor to handle the cable logic communication and can be programmed for customization according to the application of USB Type-C platforms.

For reducing the BOM cost of final products, the CH7213C integrates all necessary components and circuits, such as LDO, clock generation isolation circuit, R_a , R_d and R_p etc.



2 209-1000-149 Rev 1.0 2020-3-18

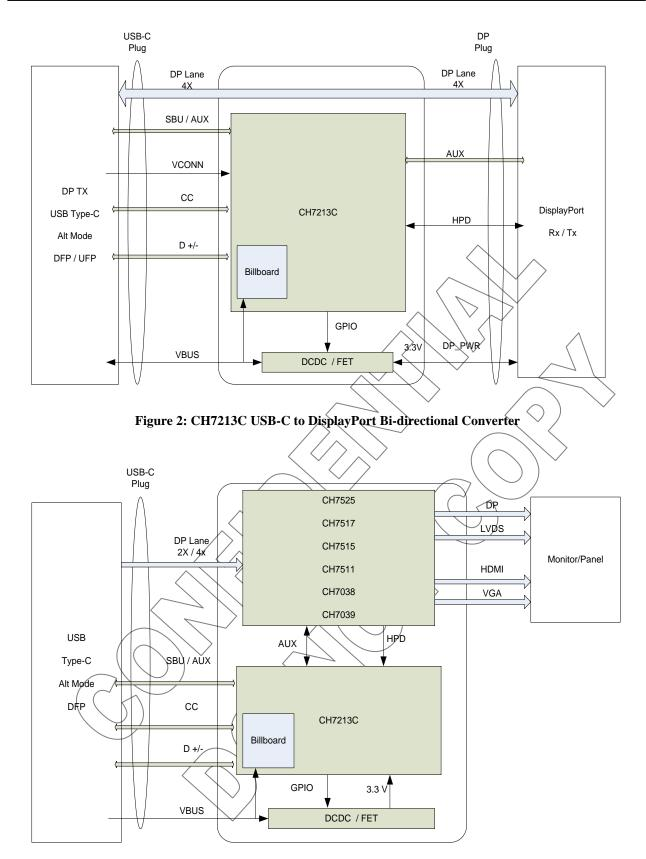
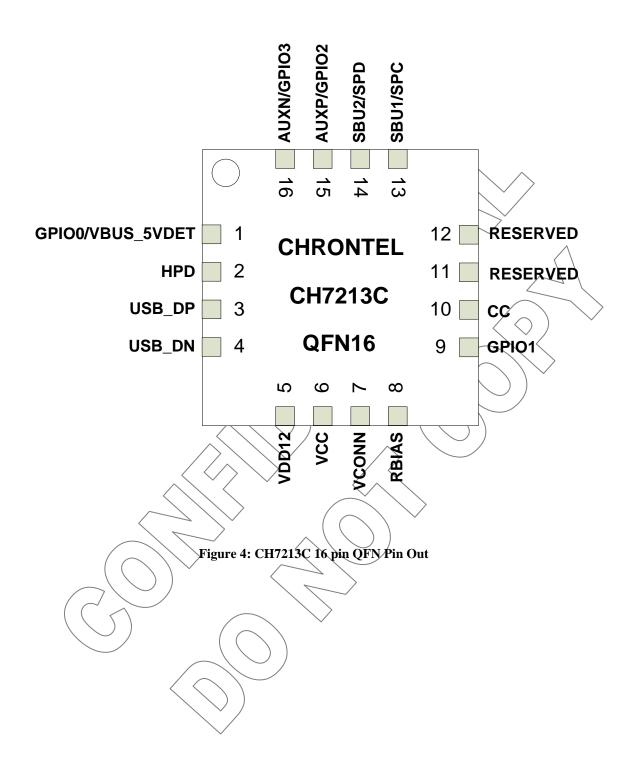


Figure 3: CH7213C USB-C to Multi-video Interfaces Converter Block Diagram

209-1000-149 Rev 1.0 2020-3-18 3

1.0 PIN-OUT

1.1 Package Diagram



4 209-1000-149 Rev 1.0 2020-3-18

1.2 Pin Description

Table 1: QFN 16 Pin Description

| Pin# | Type | Symbol | Description | |
|-------------|----------|------------|--|--|
| 1 | I/O | GPIO0 | General Purpose Input/Output | |
| | I | VBUS_5VDET | 5V-only VBUS Detection | |
| 2 | I/O | HPD | DisplayPort HPD | |
| 3 | I/O | USB_DP | USB Billboard Positive Data Line | |
| 4 | I/O | USB_DN | USB Billboard Negative Data Line | |
| 8 | I | RBIAS | Analog reference resistor, external resistor is 10K with 1% | |
| | | | accuracy | |
| 9 | I/O | GPIO1 | General Purpose Input/Output | |
| 10 | I/O | CC | Type-C Port Configuration Channel | |
| 11,12 | RESERVED | RESERVED | Reserved Pins | |
| | | | The two pins should keep floating in the application. | |
| 13 | I/O | SBU1 | USB Type-C Sideband Use 1/ | |
| | I | SPC | I2C Slave Serial Port Clock Input | |
| | | | External pull-up 6.8 kΩ Resistor is required. | |
| 14 | I/O | SBU2 | USB Type-C Sideband Use 2 | |
| | I/O | SPD | I2C Slave Serial Port Data Input / Output | |
| | | | External pull-up 6.8 kΩ Resistor is required. | |
| 15 | I/O | AUXP | DisplayPort Positive AUX CH | |
| | I/O | GPIO4 | General Purpose Input/Output | |
| 16 | I/O | AUXN | DisplayPort Negative AUX CH | |
| | I/O | GPIO5 | General Purpose Input/Output | |
| 5 | PWR | VDD12 | Digital Power Supply(1.2V) | |
| 6 | PWR | VCC | 3.3V Power Supply | |
| 7 | PWR | VCONN | Vconn Power Supply | |
| | | | These pins connect to VCONN of the plug on the other side of the | |
| | | | USB Type-C cable. | |
| thermal pad | Power | AVSS \ | Ground | |

209-1000-149 Rev 1.0 2020-3-18 5

2.0 PACKAGE DIMENSION

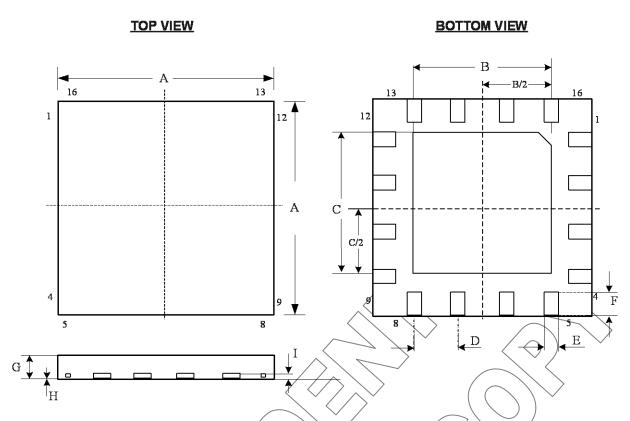


Figure 5: 16 Pin QFN Package

Table of Dimensions

| No. of Leads | | SYMBOL < | | | | | | |
|------------------|-----|-----------|------------------------------|---------|-----------|-------------|------|-------|
| 16 (4 X4 mm) | | A B | $\langle \mathbf{c} \rangle$ | D | E F | G | Н | I |
| Milli- meters | MIN | 3.90 2.40 | 2.40 | / | 0.25 0.30 | 0.70 | 0 | |
| | NOM | 4.00 2.50 | 2.50 | 0.65BSC | 0.30 0.40 | 0.75 | 0.02 | 0.203 |
| | MAX | 4.10 2.60 | 2.60 | | 0.35 0.50 | 0.80 | 0.05 | |

Notes:

1. Conforms to A\$ME Y14.5M-1994.

6 209-1000-149 Rev 1.0 2020-3-18

Disclaimer

This document provides technical information for the user. Chrontel reserves the right to make changes at any time without notice to improve and supply the best possible product and is not responsible and does not assume any liability for misapplication or use outside the limits specified in this document. CHRONTEL warrants each part to be free from defects in material and workmanship for a period of one (1) year from date of shipment. Chrontel assumes no liability for errors contained within this document. The customer should make sure that they have the most recent data sheet version. Customers should take appropriate action to ensure their use of the products does not infringe upon any patents. Chrontel, Inc. respects valid patent rights of third parties and does not infringe upon or assist others to infringe upon such rights.

Chrontel PRODUCTS ARE NOT AUTHORIZED FOR AND SHOULD NOT BE USED WITHIN LIFE SUPPORT SYSTEMS OR NUCLEAR FACILITY APPLICATIONS WITHOUT THE SPECIFIC WRITTEN CONSENT OF Chrontel. Life support systems are those intended to support or sustain life and whose failure to perform when used as directed can reasonably expect to result in personal injury or death.

| ORDERING INFORMATION | | | | | | |
|----------------------|-------------------|-----------------------------|------------------------|--|--|--|
| Part Number | Package Type | Operating Temperature Range | Minimum Order Quantity | | | |
| CH7213C-BF | 16 QFN, Lead-free | Commercial: 046 70°C | 490/Tray | | | |
| | < | | | | | |

Chrontel

Chrontel International Limited

129 Front Street, 5th floor, Hamilton, Bermuda HM12

www.chrontel.com E-mail: sales@chrontel.com

©2020 Chrontel - All Rights Reserved.

209-1000-149 Rev 1.0 2020-3-18 7